

Latest Tracking Poll Results Press Release July 17, 2020

Contact Information

- Date of survey: 6-9/7/2020
- Survey method: Random telephone survey conducted by real interviewers
- Target population: Cantonese-speaking Hong Kong residents aged 18+
- Sample size: 1,001 (including 492 landline and 509 mobile samples)
- Effective response: 52.4%
- Sampling error: Sampling error of percentages not more than +/-4%, that of net values not more than +/-7% and that of ratings not more than +/-2.9 at 95% conf. level
- Weighting method: Rim-weighted according to figures provided by the Census and Statistics Department. The gender-age distribution of the Hong Kong population came from "Mid-year population for 2019", while the educational attainment (highest level attended) distribution and economic activity status distribution came from "Women and Men in Hong Kong Key Statistics (2019 Edition)".

Survey Topic

3

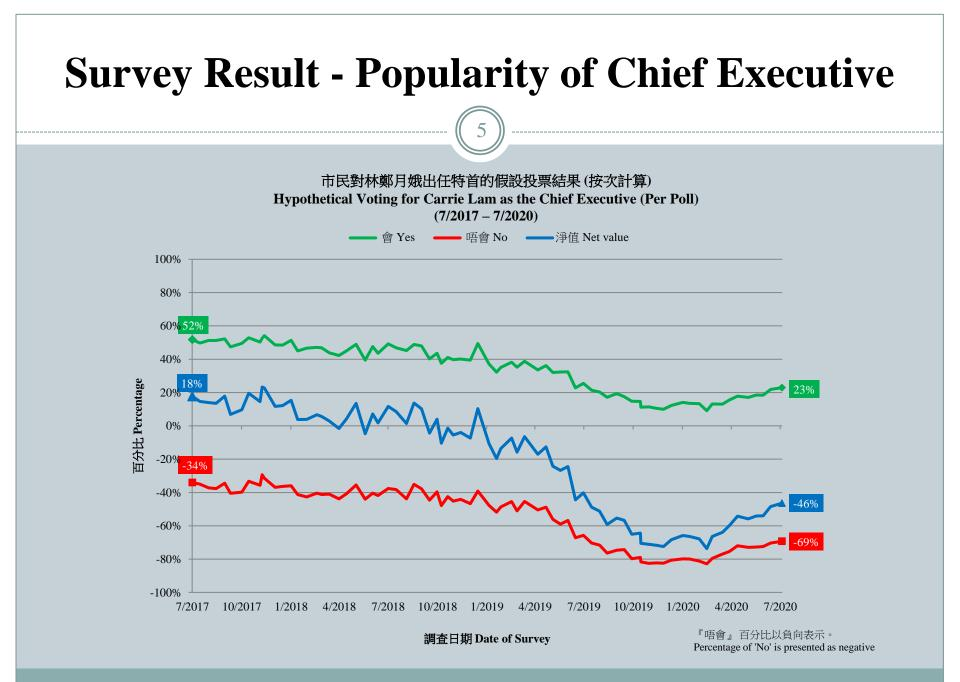
- Popularity of Chief Executive
- Popularity of Principal Officials

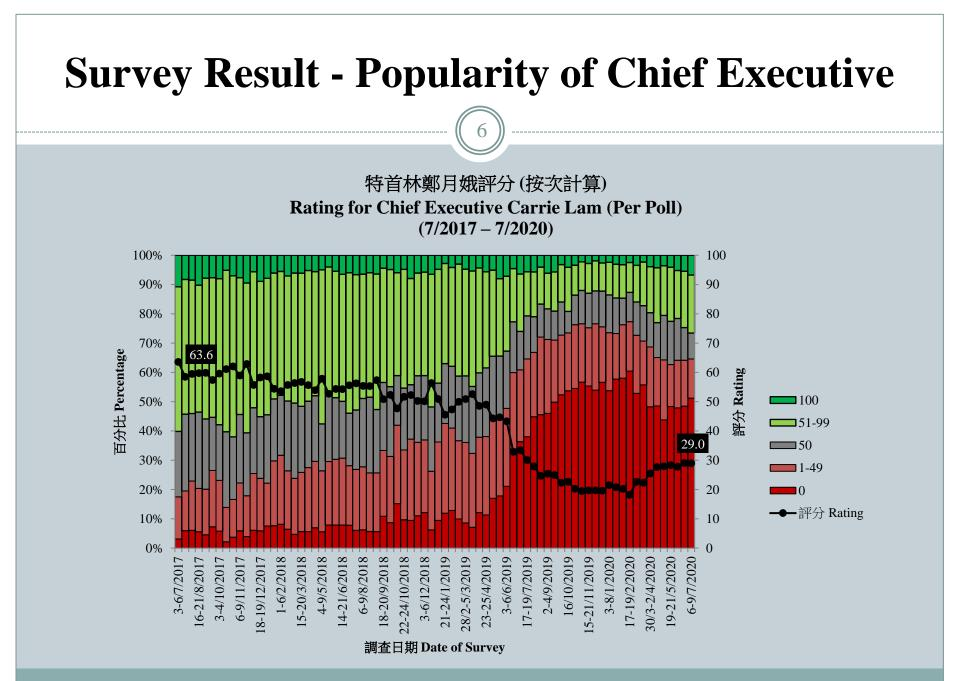
Survey Result - Popularity of Chief Executive

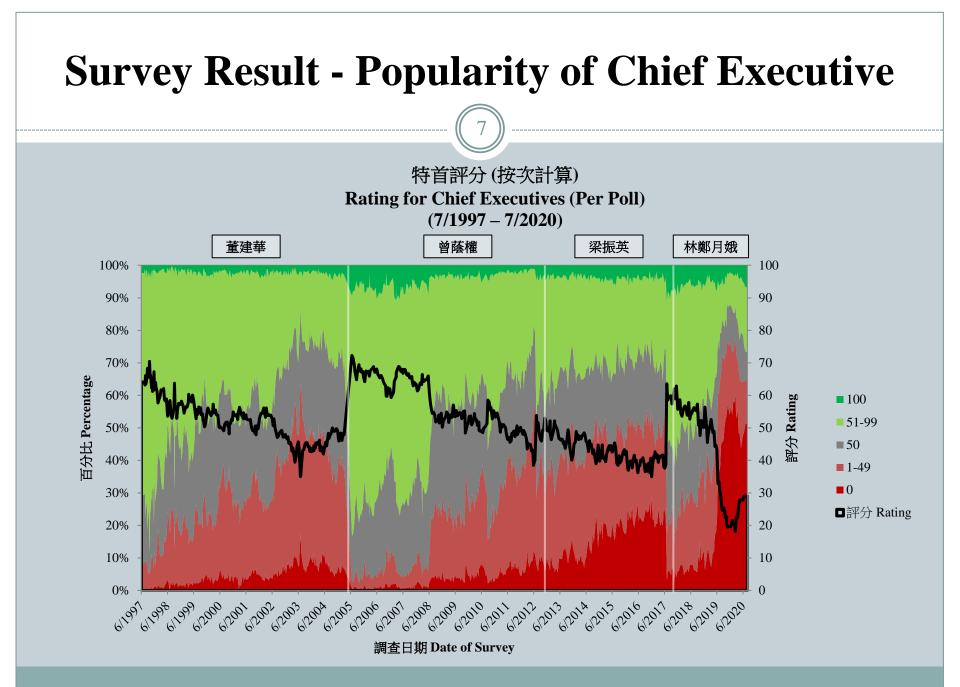
Popularity of Chief Executive

		15-18/6/2020	6-9/7/2020	Change	Record
CE Carrie Lam	Rating	29.0	29.0	▼0.1	Record low since Jun. 2020
	Vote of confidence	22%	23%	1%	Record high since Jul. 2019
	Vote of no confidence	70%	69%	▼1%	Record low since Jul. 2019
	Net approval rate	-48%	-46%	2%	Record high since Jul. 2019

• Our latest survey shows that the popularity rating of CE Carrie Lam now stands at 29.0 marks. 51% participants give her 0 rating. Her approval rate is 23%, disapproval rate 69%, giving a net popularity of negative 46 percentage points. All popularity figures have remained basically the same as those half a month ago.







Survey Topic

9

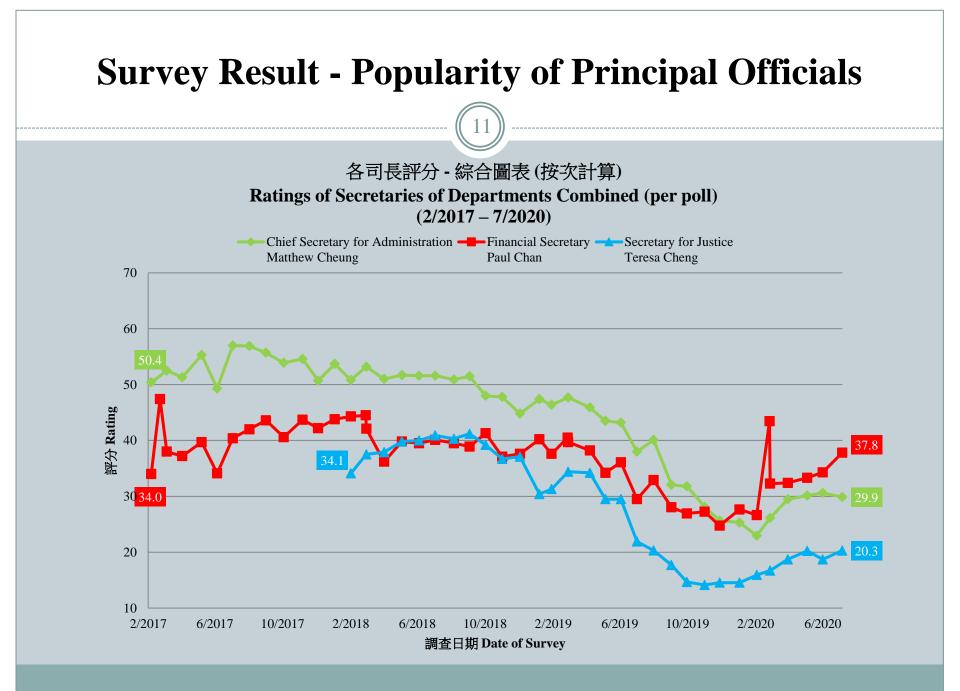
Popularity of Chief ExecutivePopularity of Principal Officials

Survey Result - Popularity of Principal Officials

10

Secretaries of Departments

		1-4/6/2020	6-9/7/2020	Change	Record
Chief Secretary for Administration Matthew Cheung	Rating	30.6	29.9	▼0.7	Record low since Mar. 2020
	Net approval rate	-32%	-33%	V 1%	Record low since Mar. 2020
Financial Secretary Paul Chan	Rating	34.3	37.8	▲3.5	Record high since Feb. 2020
	Net approval rate	-21%	-16%	\$ 5%	Record high since Feb. 2020
Secretary for Justice Teresa Cheng	Rating	18.7	20.3	1.6	Record high since Aug. 2019
	Net approval rate	-61%	-57%	4%	Record high since Aug. 2019

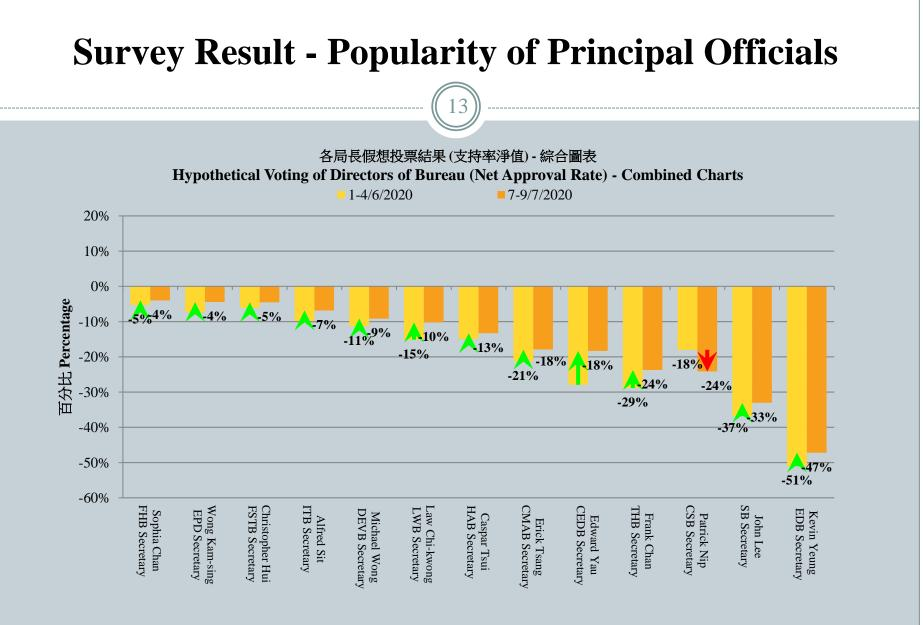


Survey Result - Popularity of Principal Officials

12

• Directors of Bureaux - Net approval rate

	1-4/6/2020	6-9/7/2020	Change	Record
Secretary for Food and Health Sophia Chan	-5%	-4%	1%	Record high since Sept. 2019
Secretary for the Environment Wong Kam-sing	-7%	-4%	\$3%	Record high since May 2020
Secretary for Financial Services and the Treasury Christopher Hui	-6%	-5%	2%	Record high since May 2020
Secretary for Innovation and Technology Alfred Sit	-10%	-7%	3%	Record high since May 2020
Secretary for Development Michael Wong	-11%	-9%	2%	Record high since May 2020
Secretary for Labour and Welfare Law Chi-kwong	-15%	-10%	\$ 5%	Record high since Sept. 2019
Secretary for Home Affairs Caspar Tsui	-15%	-13%	2%	Record high since May 2020
Secretary for Constitutional and Mainland Affairs Erick Tsang	-21%	-18%	3%	Record high since May 2020
Secretary for Commerce and Economic Development Edward Yau	-28%	-18%	10% *	Record high since Mar. 2020
Secretary for Transport and Housing Frank Chan	-29%	-24%	\$ 5%	Record high since May 2020
Secretary for the Civil Service Patrick Nip	-18%	-24%	▼6%	All-time record low since May 2020
Secretary for Security John Lee	-37%	-33%	4%	Record high since Jun. 2019
Secretary for Education Kevin Yeung	-51%	-47%	4%	Record high since May 2020



局長 Directors of Bureaux