HONG KONG PUBLIC OPINION PROGRAM

HONG KONG PUBLIC OPINION RESEARCH INSTITUTE

香港民意研究所 之 香港民意研究計劃

Latest Tracking Poll Results

November 3, 2020

Contact Information

		1
	2)
	_]]
-		

	Legislative Councillors naming stage	Legislative Councillors rating stage & Political groups naming stage	Political groups rating stage					
Date of survey	5-8/10/2020	19-20/10/2020	21-22/10/2020					
Survey method	Random telephone survey conducted by real interviewers							
Target population	Cantonese-speaking Hong Kong residents aged 18 or above							
Sample size	1,002 (including 492 landline and 510 mobile samples)	504 (including 250 landline and 254 mobile samples)	510 (including 255 landline and 255 mobile samples)					
Effective response rate	62.8%	58.3%	65.9%					
Sampling error	Sampling error of ratings not more than +/-3.4 at 95% conf. level							
Weighting method	Rim-weighted according to figures provided by the Census and Statistics Department. The gender-age distribution of the Hong Kong population came from "Mid-year population for 2019", while the educational attainment (highest level attended) distribution and economic activity status distribution came from "Women and Men in Hong Kong - Key Statistics (2019 Edition)".							

Survey Topic

- (3)
- Popularity of Legislative Councillors
 - Top 5 Legislative Councillors Rating
- Popularity of political groups
 - o Top 10 political groups Rating

Survey result - Popularity of Legislative Councillors

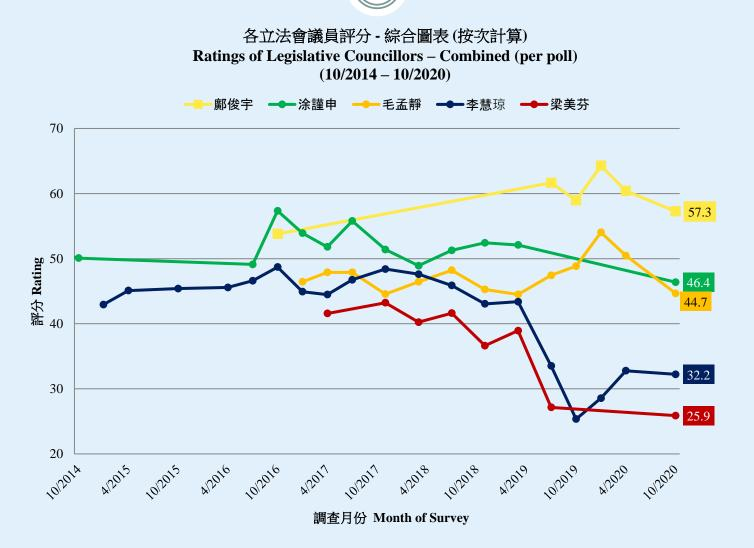
Top 5 Legislative Councillors - Rating

	1-2/4/2020	19-20/10/2020	Change	Record
Roy Kwong	60.4	57.3	▼3.2	Record low since Oct. 2016
James To		46.4		Record low since Aug. 2005
Claudia Mo	50.5	44.7	▼ 5.8 *	Record low since Mar. 2019
Starry Lee	32.8	32.2	▼ 0.6	Record low since Jan. 2020
Priscilla Leung		25.9		All-time record low since Apr. 2017
Alvin Yeung	53.5	44.8	▼8.7 *	All-time record low since Jan. 2017

• In this latest survey, top 5 Legislative Councillors are Roy Kwong, James To, Claudia Mo, Starry Lee and Priscilla Leung. Alvin Yeung obtains a rating of 44.8 marks, but is dropped due to his relatively low recognition rate. Meanwhile, the ratings of Priscilla Leung and Alvin Yeung have registered record lows since they were first rated in 2017.

* Significant change

Survey result - Popularity of Legislative Councillors



Survey Topic

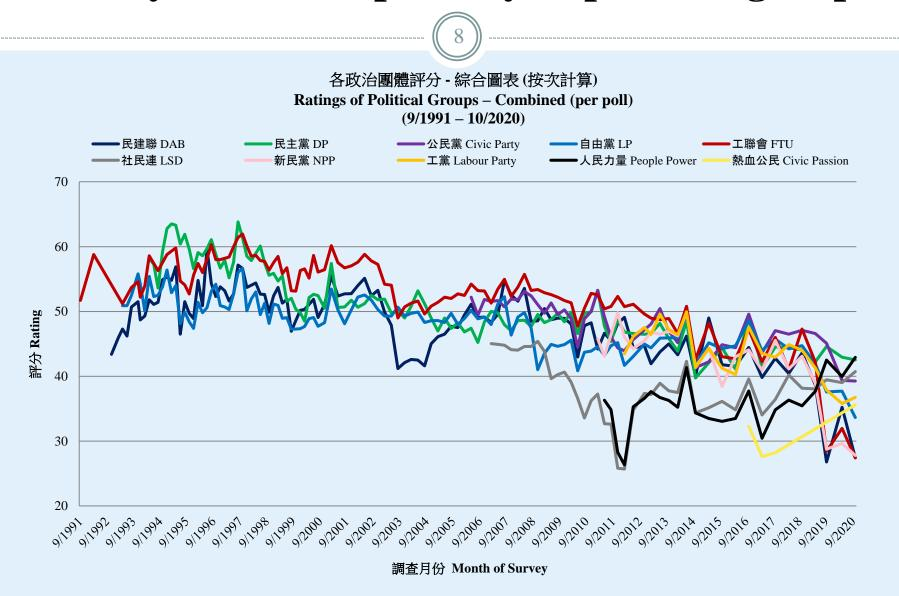
- 6
- Popularity of Legislative Councillors
 - o Top 5 Legislative Councillors Rating
- Popularity of political groups
 - Top 10 political groups Rating

Survey result - Popularity of political groups

Political group	16-17/4/2020	21-22/10/2020	Change	Record
People Power	40.0	42.9	2.9	All-time record high since May 2011
Democratic Party	42.9	42.5	▼0.4	Record low since Apr. 2019
LSD	39.0	40.7	1.7	Record high since Jun. 2014
Civic Party	39.4	39.3	V 0.1	All-time record low since May 2006
Labour Party	35.8	36.8	1.0	Record high since Sept. 2019
Civic Passion		35.6		All-time record high since Oct, 2016
Liberal Party	37.7	33.6	V 4.1 *	All-time record low since Apr. 1993
New People's Party	29.7	27.8	V 1.9	All-time record low since Feb. 2011
DAB	35.2	27.4	▼7.8 *	Record low since Sept. 2019
FTU	32.0	27.4	V 4.6 *	All-time record low since Sept. 1991
Neo Democrats		38.4		All-time record low since Nov. 2011
BPA	29.6	25.3	V 4.3 *	All-time record low since Apr. 2017

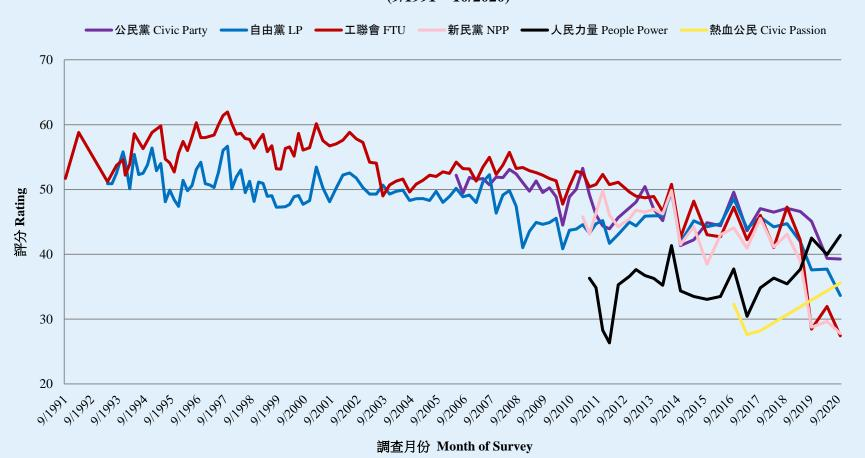
Compared to six months ago, the ratings of DAB, FTU, BPA and Liberal Party have dropped significantly. The ratings of People Power and Civic Passion register record highs since they were first rated in 2011 and 2016 respectively, while that of LSD also registers record high since 2014. On the other hand, the ratings of FTU, Liberal Party, Civic Party and New People's Party register record lows since they were first rated in 1991, 1993, 2006 and 2011 respectively.

Survey result - Popularity of political groups



Survey result - Popularity of political groups

各政治團體評分 - 綜合圖表 (按次計算)
Ratings of Political Groups – Combined (per poll)
(9/1991 – 10/2020)



HONG KONG PUBLIC OPINION PROGRAM

HONG KONG PUBLIC OPINION RESEARCH INSTITUTE

香港民意研究所 之 香港民意研究計劃

Community Democracy Project Community Health Module
Latest Results
November 3, 2020

Contact Information - PENRI

11

	HKPOP Panel
Date of survey	October 19, 3pm – November 2, 3pm
Survey method	Online survey
Target population	Hong Kong residents aged 12+
Total sample size	10,799
Response rate	10.2%
Sampling error	Sampling error of percentages at +/-1% at 95% confidence level
Weighting method	The figures are rim-weighted according to 1) gender-age distribution of Hong Kong population and by District Councils population figures from Census and Statistics Department; 2) Voting results of District Councils Election from Registration and Electoral Office; 3) rating distribution of Chief Executive from regular tracking surveys.

Contact Information - PENRI

(12)

Date of Publication	20/10	21/10	22/10	23/10	24/10	25/10	<u>26/10</u>	27/10	28/10	<u>29/10</u>	30/10	31/10	<u>1/11</u>	<u>2/11</u>	<u>3/11</u>
Imported Cases(Ytd)	14	4	7	10	4	4	5	8	5	2	2	6	3	6	3
Local Infection Cases(Ytd)	1	1	1	1	0	1	1	0	0	0	1	1	0	1	3
Post-Epidemic Gathering Resumption Index (PEGRI)	15.4	33.9	30.6	18.0	51.2	35.1	31.2	50.8	50.8	54.7	35.5	35.6	54.3	32.0	31.9

Contact Information - PENRI

