HONG KONG PUBLIC OPINION RESEARCH INSTITUTE

香港民意研究所 之 香港民意研究計劃

Latest Tracking Poll Results

July 20, 2021

HONG KONG PUBLIC OPINION RESEARCH INSTITUTE

香港民意研究所 之 香港民意研究計劃

Community Democracy Project Community Health Module
Latest Results
July 20, 2021

Contact Information - Community Health Module

		-//
		- //
	2	- 11
	J	
		_//
-	_	// /

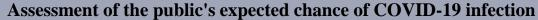
	HKPOP Panel			
Date of survey	July 12, 3pm – July 19, 3pm			
Survey method	Online s	urvey		
Target population	Hong Kong resid	lents aged 12+		
	Representative Panel	Volunteer Panel		
Total sample size	519	5,211		
Response rate	6.4%	6.2%		
Sampling error	Sampling error of percentages at +/-4% at 95% confidence level	Sampling error of percentages at +/-1% at 95% confidence level		
Weighting method	The figures are rim-weighted according to 1) gender-age distribution of Hong Kong population and by District Councils population figures from Census and Statistics Department; 2) Voting results of District Councils Election from Registration and Electoral Office; 3) rating distribution of Chief Executive from regular tracking surveys.			

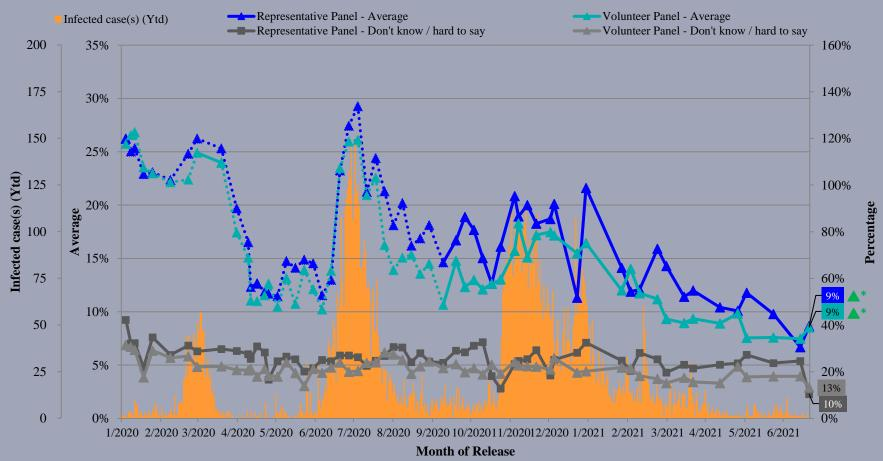
- Latest survey period: 12-19/7/2021 (Representative Panel N=519 Volunteer Panel N=5,201)
- Last survey period: 21/6-12/7/2021 (Representative Panel N=884 Volunteer Panel N=8,934)
- Second last survey period: 31/5-21/6/2021 (Representative Panel N=1,092 Volunteer Panel N=8,930)

Opinion Question^		_	ative Panel 519)	Volunteer Panel (N=5,201)	
		Don't know / hard to say	Average	Don't know / hard to say	Average
Q1 How likely do you think	Latest	10%	9%▲*	13%	9%▲*
it is that you will contract novel coronavirus pneumonia over the next one month? [Logarithmic Scale]	Last	25%	7%	18%	7%
	Second Last	24%	10%	18%	8%

[^] Answer options included: 0-10 rating scale, others and don't know / hard to say. Answer options changed from linear scale to logarithmic scale since Oct 2020.







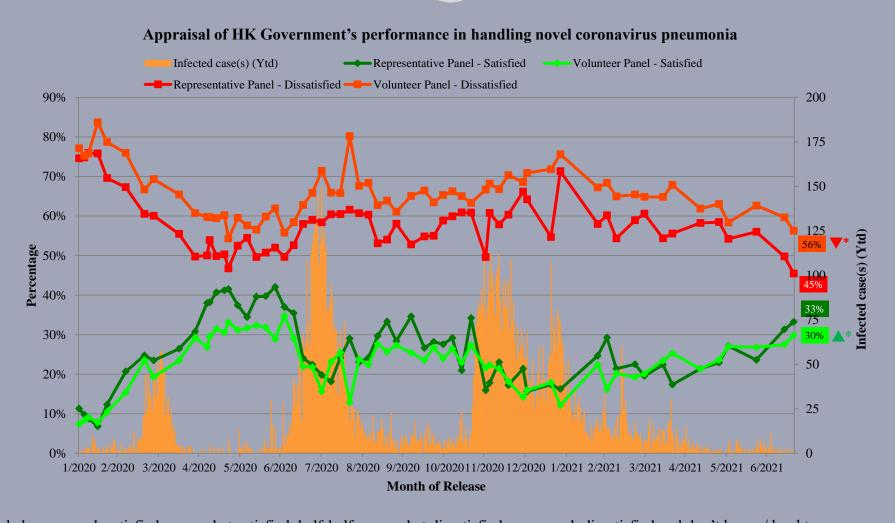
^ Answer options included: 0-10 rating scale, others and don't know / hard to say. Answer options changed from linear scale to logarithmic scale since Oct 2020.

* Significant change

- Latest survey period: 12-19/7/2021 (Representative Panel N=518 Volunteer Panel N=5,208)
- Last survey period: 21/6-12/7/2021 (Representative Panel N=885 Volunteer Panel N=8,952)
- Second last survey period: 31/5-21/6/2021 (Representative Panel N=1,097 Volunteer Panel N=8,936)

Opinion Question^		Representative Panel (N=518)			Volunteer Panel (N=5,208)				
		Satisfied	Half-half	Dissatisfied	Mean [†]	Satisfied	Half-half	Dissatisfied	Mean [†]
Q2 How satisfied or dissatisfied are you	Latest	33%	21%	45%	2.6	30%▲*	14%_*	56%▼*	2.4▲*
with the government's performance in handling novel coronavirus pneumonia?	Last	31%	18%	50%	2.5	28%	12%	60%	2.3
	Second Last	24%	20%	56%	2.3	27%	10%	63%	2.2

[^] Answer options included: very much satisfied, somewhat satisfied, half-half, somewhat dissatisfied very much dissatisfied and don't know / hard to say † The mean value is calculated by quantifying all individual responses into 1, 2, 3, 4, 5 marks according to their degree of positive level, where 1 is the lowest and 5 the highest, and then calculate the sample mean.



[^] Answer options included: very much satisfied, somewhat satisfied, half-half, somewhat dissatisfied, very much dissatisfied and don't know / hard to say

HONG KONG PUBLIC OPINION RESEARCH INSTITUTE

香港民意研究所 之 香港民意研究計劃

限聚指數 Group Gathering Prohibition Index 20/7/2021

樣本資料 - 限聚指數基準調查

Contact Information - Group Gathering Prohibition Index Benchmark Survey

	香港民研意見群組成員 HKPOP Panel		
調查日期 Survey date	18/6 15:00 – 23/6 15:00		
調查方法 Survey method	以電郵接觸群組成員,並於網上完成調查 Online survey		
訪問對象 Target population	十二歲或以上的香港市民 Hong Kong residents aged 12+		
總成功樣本 Total sample size	6,158		
回應比率 Response rate	6.6%		
抽樣誤差 Sampling error	95%置信水平,百分比誤差+/-1% Sampling error of percentages at +/-1% at 95% confidence level		
加權方法 Weighting method	按照1) 政府統計處提供的全港人口年齡及性別分佈統計數字、各區議會人口數字; 2) 選舉事務處提供的區議會選舉結果;3) 常規調查中的特首評分分佈數字,以 「反覆多重加權法」作出調整。 The figures are rim-weighted according to 1) gender-age distribution of Hong Kong population and by District Councils population figures from Census and Statistics Department; 2) Voting results of District Councils Election from Registration and Electoral Office; 3) rating distribution of Chief Executive from regular tracking surveys.		

限聚指數

Group Gathering Prohibition Index

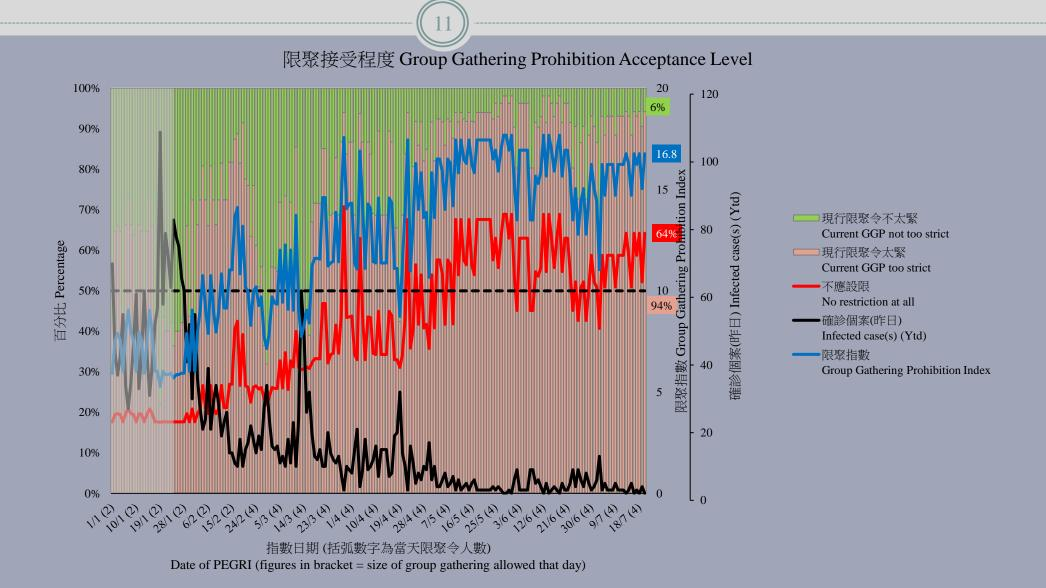
10

- <u>最新</u>調查日期 <u>Latest</u> survey date: 18-23/6/2021 (N=6,158)
- 上次調查日期 <u>Last</u> survey date: 17-24/5/2021 (N=6,583)
- <u>上上次</u>調査日期 <u>Second last</u> survey date: 16-21/4/2021 (N=6,330)

意見題目	Opinion Questions
你認為香港應否無條件全面撤銷「限聚令」? 應該無條件撤銷「限聚令」不應該,應視乎疫情而定不知道/很難說	Do you think the regulation prohibiting gatherings of more than a specific number of people in public places should be completely lifted unconditionally in Hong Kong? Yes, the ban should be lifted unconditionally No, it should depend on the epidemic situation Don't know / hard to say
[追問沒有選擇應該"無條件撤銷「限聚令」"者] 你認為每天新增確診個案數應是多少,才適合將「限聚令」訂於4人? 你認為每天新增確診個案數應是多少,才適合將「限聚令」訂於8人? 你認為每天新增確診個案數應是多少,才適合將「限聚令」訂於16人? 你認為每天新增確診個案數應是多少,才適合將「限聚令」訂於16人? 你認為感染個案清零多少天後,限聚令應該全面撤銷? 請於以下欄位列舉你認為合適的[個案數及限聚人數]組合	[For respondents NOT answering "Yes, the ban should be lifted unconditionally"] How many newly confirmed cases each day should there be before it would be appropriate to prohibit gatherings of more than 2 people? How many newly confirmed cases each day should there be before it would be appropriate to prohibit gatherings of more than 4 people? How many newly confirmed cases each day should there be before it would be appropriate to prohibit gatherings of more than 8 people? How many newly confirmed cases each day should there be before it would be appropriate to prohibit gatherings of more than 16 people? After how many days of zero infection do you think the group gathering ban should be lifted altogether? Please list combinations of [number of cases & number of people allowed in gatherings] that you think is appropriate in the field below:

調查結果 - 限聚接受程度

Survey Result – Group Gathering Prohibition Acceptance Level



HONG KONG PUBLIC OPINION RESEARCH INSTITUTE

香港民意研究所 之 香港民意研究計劃

Latest Tracking Poll Results

July 20, 2021

Contact Information

13

- Date of survey: 30/6-8/7/2021
- Survey method: Random telephone survey conducted by real interviewers
- Target population: Cantonese-speaking Hong Kong residents aged 18 or above
- Sample size: 1,003 (including 503 landline and 500 mobile samples)
- Effective response rate: 46.4%
- Sampling error: Sampling error of ratings not more than +/-0.28 at 95% conf. level
- Weighting method: Rim-weighted according to figures provided by the Census and Statistics Department. The gender-age distribution of the Hong Kong population came from "Mid-year population for 2020", while the educational attainment (highest level attended) distribution and economic activity status distribution came from "Women and Men in Hong Kong Key Statistics (2020 Edition)".

Survey Topic

[14]

Core Social Indicators

- Degree of prosperity
- Degree of stability
- Degree of freedom
- Compliance with the rule of law
- Degree of democracy

Survey result - Social Indicators

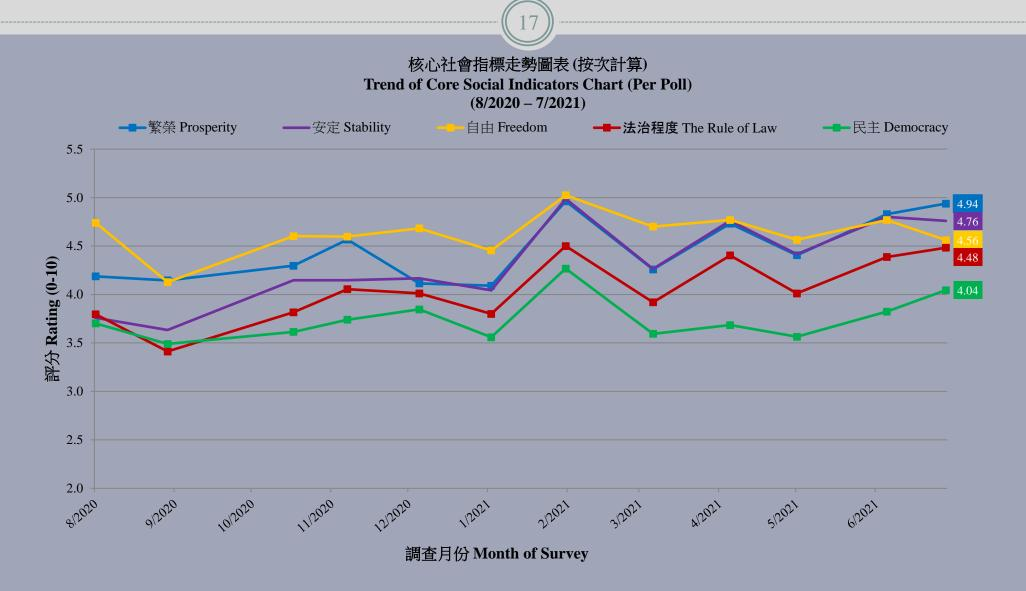
15)

Five Core Social Indicators

	7-10/6/2021	30/6-8/7/2021	Change	Record
Prosperity	4.83	4.94	▲0.11	Record high since Feb. 2021
Stability	4.80	4.76	V 0.04	Record low since May 2021
Freedom	4.77	4.56	V 0.21	Record low since Jan. 2021
Rule of law	4.39	4.48	▲0.10	Record high since Feb. 2021
Democracy	3.82	4.04	▲0.22	Record high since Feb. 2021

On a scale of 0 to 10, people's ratings on the five core social indicators ranked from the highest to the lowest are "prosperity", "stability", "freedom", "rule of law" and "democracy". Their scores are 4.94, 4.76, 4.56, 4.48 and 4.04 respectively. All indicators have not changed significantly compared with a month ago.

Survey result - Social Indicators



Survey result - Social Indicators

