

Hong Kong Public Opinion Program of Hong Kong Public Opinion Research Institute

PopPanel Research Report No. 103 cum "We Hongkongers" Research Report No. 70

Survey Date: 4 to 7 October 2021

Release Date: 8 October 2021

Copyright of this report was generated by the Hong Kong Public Opinion Program (HKPOP) and opened to the world. HKPOP proactively promotes open data, open technology and the free flow of ideas, knowledge and information. The predecessor of HKPOP was the Public Opinion Programme at The University of Hong Kong (HKUPOP). "POP" in this publication may refer to HKPOP or HKUPOP as the case may be.

Research Background

"We Hongkongers" is an initiative advocated by Hong Kong Public Opinion Program (HKPOP) of Hong Kong Public Opinion Research Institute (HKPORI), with the support of many members of the civic society. With reference to the petition website "We the People" hosted by the White House of the United States, "We Hongkongers" aims to reflect public sentiment by conducting scientific research on any issues raised by Hong Kong citizens: https://www.pori.hk/wehongkongers_factsheet_20191017_chi.

"We Hongkongers" Project officially started on 17 October 2019, in the form of intensive rolling surveys. A total of 12 reports were published as of 23 December 2019. In mid-May 2020, in response to the rapid changes in Hong Kong's political and public sentiment, HKPOP redeveloped the "We Hongkongers" Project. Coupled with the rapid development of the "HKPOP Panel" established by PORI in July 2019, PORI decided to launch the "We Hongkongers Panel Survey" to further strengthen interaction with the public and as well as collect and analyze public opinion and there are 29 reports in total. In January 2021, PORI redeveloped the "We Hongkongers" Project again to strengthen the cooperation with non-governmental organizations, civil society organizations, concern groups and professional organizations, and the results will be released in the form of mini-forums to initiate policy discussions.

This report also represents Report No. 103 under HKPOP Panel survey series, as well as Report No. 70 under the "We Hongkongers" Project Series. The theme of this report is "Pro-democracy Camp's Running in Legislative Council Election".

HKPOP sent out emails to all panel members at the beginning of the survey, inviting them to fill in the questionnaire at the designated online platform. Members were allowed to make repeated submissions, while only the last submission of each individual member would be used for analysis.

Contact Information

Herewith the contact information of the "We Hongkongers" Panel Survey:

Table 1: Detailed Contact Information

Survey method	Online survey
Target population	HKPOP Panel samples, namely Hong Kong People Representative Panel (Probability-based Panel) and Hong Kong People Volunteer Panel (Non-probability-based Panel)
Weighting method	The figures are rim-weighted according to 1) gender-age distribution, educational attainment (highest level attended) distribution, economic activity status distribution of Hong Kong population and by District Councils population figures from Census and Statistics Department; 2) Voting results of District Councils Election from Registration and Electoral Office; 3) rating distribution of Chief Executive from regular tracking surveys.
Date of survey	4 October, 3pm – 7 October, 3pm
Total sample size	6,071
Response rate	6.7%
Sampling error [1]	Sampling error of percentages at +/-1% at 95% confidence level

^[1] All error figures in this release are calculated at 95% confidence level. "95% confidence level" means that if we were to repeat a certain survey 100 times with different random samples, we would expect 95 times having the population parameter within the respective error margins calculated. Because of sampling errors, when quoting percentages, journalists should refrain from reporting decimal places, whereas one decimal place can be used when quoting rating figures.

PopPanel Composition

Regarding data collection, survey data from both the Hong Kong People Representative Panel and Hong Kong People Volunteer Panel were collected in the form of online questionnaire.

Among them, the Hong Kong People Representative Panel comes from members of the "HKPOP Panel" recruited in regular random telephone surveys. HKPOP uses "HKPOP Panel" as a framework for conducting surveys for different research projects, any eligible family member in the household may be invited to participate in a specific research.

Meanwhile, members of the Hong Kong People Volunteer Panel are recruited online. Citizens only need to self-register in HKPORI website to participate in online questionnaires.

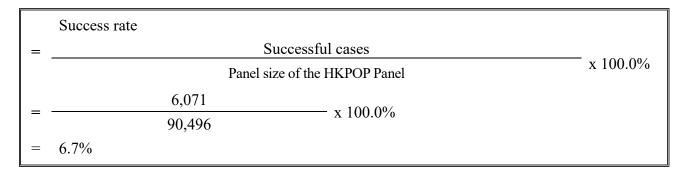
All panel data collected will be adjusted using rim-weighting, to minimize the effects of self-selection bias or participation bias. Details are documented in the Weighting Procedure section.

Response Rate

HKPOP adopts a set of contact definition in compliance with most international standards. Historically, the social research community in Hong Kong has developed its own set of contact rates, cooperation rates, response rates, and so on. HKPOP normally reports the "success rate" for online surveys.

The calculation of the success rates in this study refers to the following tables.

Table 2: Calculation of success rate of the HKPOP Panel (by HKPOP definition)



.

Weighting Procedure

HKPOP has continuously adopted and enhanced its weighting method over the past few decades. For this survey, HKPOP adopts a "2 by 5 by 2 by 4 by 18 by 3 by 13" weighting procedure involving seven variables, namely, gender, age, educational attainment, economic activity status, district (18 cells), voting record (3 cells) and rating of Chief Executive (13 cells). Basically, the raw data of practically all random telephone surveys conducted by HKPOP are rim-weighted by the figures obtained from the Hong Kong Census and Statistics Department and/or Registration and Electoral Office so that the marginal distribution of the sample in terms of gender, age, educational attainment and economic activity status would match with that of the general population figures from the Hong Kong Census and Statistics Department. The marginal distribution of the sample in terms of district and voting record would match that of the general population figures from the Hong Kong Census and Statistics Department and/or Registration and Electoral Office. The marginal distribution of the sample in terms of "rating of Chief Executive" would match that of the general population in HKPOP's regular tracking surveys. This rim-weighting method (sometimes called raking) is found to be the most practicable method in processing HKPOP's survey data.

Specifically, the gender and age groupings used for weighting are as follows:

- Male 12-29
- Male 30-39
- Male 40-49
- Male 50-59
- Male 60 or above

- Female 12-29
- Female 30-39
- Female 40-49
- Female 50-59
- Female 60 or above

The educational attainments used for weighting are as follows:

- Secondary or below
- Tertiary or above

The economic activity statuses used for weighting are as follows:

- Working population / Others
- Home-makers / Housewives
- Students
- Retired person

The districts used for weighting are as follows:

- Central and Western
- Wan Chai
- Eastern
- Southern
- Yau Tsim Mong
- Sham Shui Po
- Kowloon City
- Wong Tai Sin
- Kwun Tong

- Tsuen Wan
- Tuen Mun
- Yuen Long
- North
- Tai Po
- Sai Kung
- Sha Tin
- Kwai Tsing
- Islands

The voting records used for weighting are as follows:

- Candidates of pro-democracy camp
- Candidates of non-pro-democracy camp
- Did not vote / blank / void vote

The "rating of Chief Executive" groupings used for weighting are as follows:

- 0 mark
- 1-9 mark(s)
- 10-19 marks
- 20-29 marks
- 30-39 marks
- 40-49 marks
- 50 marks
- 51-60 marks
- 61-70 marks
- 71-80 marks
- 81-90 marks
- 91-99 marks
- 100 marks

Quantitative Analysis Results

Quantitative analysis results of the "We Hongkongers" Panel Survey, after applying the standard weighting procedures, are as follows, all questions listed hereby are opinion questions:

Table 3: Q1 Survey results, by camp type; Survey period: 4-7/10/2021

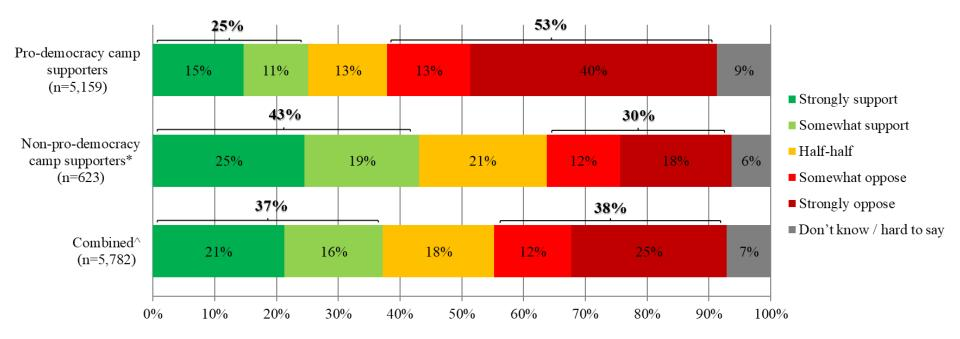
Q1 How much do you support or democracy camp's running in the election in December?	11 1		cracy camp (Base=5,159)	_	mocracy camp [2] (Base=623)	Combined ^[3] (Base=5,782)		
Very support Somewhat support Half-half		15% 11%	} 25%	25% 19%	}43%	21% 16% } 37%		
Somewhat oppose Very oppose Don't know / hard to say		13% 40% }53%		12% 18% }30%		12% 25%	}38%	
Mean ^{[4}		.4		3.2	3.0			

^[2] Include: pro-establishment camp supporters, centrist supporters, no political inclination / politically neutral / do not belong to any camp

^[3] The aggregated figures come from adjusting the by-group weighted figures using ratio of "pan-democratic" vs "non-pan-democratic" collected in regular tracking survey.

^[4] The mean value is calculated by quantifying all individual responses into 1, 2, 3, 4, 5 marks according to their degree of positive level, where 1 is the lowest and 5 the highest, and then calculate the sample mean.

Chart 1: Q1 Combined chart, by camp type



^{*} Include: pro-establishment camp supporters, centrist supporters, no political inclination / politically neutral / do not belong to any camp

[^] The aggregated figures come from adjusting the by-group weighted figures using ratio of "pan-democratic" vs "non-pan-democratic" collected in regular tracking survey

Table 4: Q2 Survey results, by camp type; Survey period: 4-7/10/2021

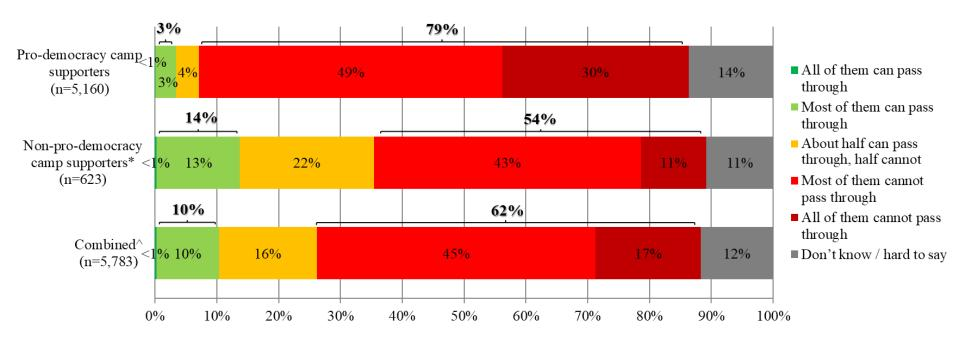
Q2 If the pro-democracy camp tries to run in the election, how many of them do you think can pass the candidate eligibility review to run in the election?	Pro-democr supporters (E		_	mocracy camp ^{5]} (Base=623)	Combined ^[6] (Base=5,783)		
All of them can pass through Most of them can pass through Can pass through	3%	} 3%	<1% 13%	}14%	<1% 10%	}10%	
About half can pass through, half cannot	4%)	2	2%	16%		
Most of them cannot pass through	49%)	43%)	45%)	
All of them cannot pass through Cannot pass through	h 30%	} 79%	11%	} 54%	17%	} 62%	
Don't know / hard to say	14%	6	1	1%	12%		
Mean ^[7]	1.8	}		3.2	2.2		

^[5] Include: pro-establishment camp supporters, centrist supporters, no political inclination / politically neutral / do not belong to any camp

^[6] The aggregated figures come from adjusting the by-group weighted figures using ratio of "pan-democratic" vs "non-pan-democratic" collected in regular tracking survey.

^[7] The mean value is calculated by quantifying all individual responses into 1, 2, 3, 4, 5 marks according to their degree of positive level, where 1 is the lowest and 5 the highest, and then calculate the sample mean.

Chart 2: Q2 Combined chart, by camp type



^{*} Include: pro-establishment camp supporters, centrist supporters, no political inclination / politically neutral / do not belong to any camp

[^] The aggregated figures come from adjusting the by-group weighted figures using ratio of "pan-democratic" vs "non-pan-democratic" collected in regular tracking survey

Appendices

Appendix 1: Demographic profile of respondents

	Gender:	Pro-democracy camp supporters	Non-pro-democracy camp supporters #	Total
--	---------	-------------------------------	-------------------------------------	-------

		Raw sample		sample Weighted sample		Raw	sample	Weight	ed sample	Raw sample		Weight	ed sample
		Freq	%	Freq	%	Freq	%	Freq	%	Freq	%	Freq	%
Male		2,904	56.3%	800	43.9%	363	58.3%	1,904	50.9%	3,267	56.5%	2,704	48.6%
Female		2,251	43.6%	1,022	56.1%	258	41.4%	1,836	49.1%	2,509	43.4%	2,858	51.4%
Other		5	0.1%	<1	<0.1%	2	0.3%	<1	<0.1%	7	0.1%	<1	<0.1%
	Total	5,160	100.0%	1,822	100.0%	623	100.0%	3,740	100.0%	5,783	100.0%	5,562	100.0%
	Missing case(s)	1		<1		0		0		1		<1	

Age: Pro-democracy camp supporters	Non-pro-democracy camp supporters #	Total
------------------------------------	-------------------------------------	-------

	Raw sample		Weighted sample		Raw	sample	Weight	ed sample	Raw sample		Weighted sample	
	Freq	%	Freq	%	Freq	%	Freq	%	Freq	%	Freq	%
12 - 29	722	14.0%	565	31.0%	42	6.7%	359	9.6%	764	13.2%	924	16.6%
30 - 39	1,279	24.8%	234	12.8%	111	17.8%	418	11.2%	1,390	24.0%	652	11.7%
40 - 49	1,290	25.0%	349	19.1%	141	22.6%	799	21.4%	1,431	24.8%	1,148	20.6%
50 - 59	1,162	22.5%	349	19.1%	178	28.6%	1,203	32.2%	1,340	23.2%	1,552	27.9%
60 or above	705	13.7%	326	17.9%	151	24.2%	961	25.7%	856	14.8%	1,287	23.1%
Total	5,158	100.0%	1,822	100.0%	623	100.0%	3,740	100.0%	5,781	100.0%	5,562	100.0%
Missing case(s)	3		<1		0		0		3		<1	

Education attainment:	Pro-	democracy	camp sup	porters	Non-pi	ro-democrac	cy camp si	upporters #	Total				
	Raw sample		Weighted sample		Raw sample		Weight	ed sample	Raw	sample	Weight	ed sample	
	Freq	%	Freq	%	Freq	%	Freq	%	Freq	%	Freq	%	
Primary or below	7	0.1%	<1	<0.1%	1	0.2%	<1	<0.1%	8	0.1%	<1	<0.1%	
Secondary	772	15.0%	707	38.9%	153	24.6%	1,312	35.1%	925	16.0%	2,018	36.3%	
Tertiary or above	4,376	84.9%	1,112	61.1%	467	75.2%	2,426	64.9%	4,843	83.8%	3,537	63.7%	
Total	5,155	100.0%	1,818	100.0%	621	100.0%	3,738	100.0%	5,776	100.0%	5,556	100.0%	
Missing case(s)	6		4		2		3		8		6		

Occupation:	Pro-	democracy	camp sup	porters	Non-pro-democracy camp supporters				† Total				
	Raw	sample	Weight	ed sample	Raw	sample	Weight	ed sample	Raw	sample	Weight	ed sample	
	Freq	%	Freq	%	Freq	%	Freq	%	Freq	%	Freq	%	
Administrators and	2,111	41.0%	244	13.5%	211	33.9%	955	25.5%	2,322	40.3%	1,199	21.6%	
professionals	2,111	71.070	277	13.370	211	33.770	755	23.370	2,322	T 0.370	1,177	21.070	
Clerks and service workers	1,343	26.1%	626	34.5%	158	25.4%	877	23.5%	1,501	26.0%	1,503	27.1%	
Workers	117	2.3%	104	5.8%	20	3.2%	135	3.6%	137	2.4%	240	4.3%	
Students	193	3.8%	130	7.2%	12	1.9%	247	6.6%	205	3.6%	377	6.8%	
Home-makers /	238	4.6%	323	17.8%	22	3.5%	137	3.7%	260	4.5%	459	8.3%	
housewives	236	7.070	323	17.070	22	3.570	137	3.770	200	T.J/0	737	0.570	
Others	1,143	22.2%	387	21.3%	199	32.0%	1,389	37.1%	1,342	23.3%	1,776	32.0%	
Total	5,145	100.0%	1,814	100.0%	622	100.0%	3,740	100.0%	5,767	100.0%	5,555	100.0%	
Missing case(s)	16		8		1		<1		17		8		

District:	Pro-	democracy	camp sup	porters	Non-pr	o-democrac	cy camp si	upporters #		Total			
	Raw	sample	Weight	ed sample	Raw	sample	Weight	ed sample	Raw	sample	Weight	ed sample	
	Freq	%	Freq	%	Freq	%	Freq	%	Freq	%	Freq	%	
Central & Western	210	4.1%	22	1.2%	34	5.5%	149	4.0%	244	4.3%	170	3.1%	
Wan Chai	128	2.5%	13	0.7%	21	3.4%	229	6.2%	149	2.6%	242	4.4%	
Eastern	541	10.6%	101	5.6%	68	11.1%	390	10.5%	609	10.6%	491	8.9%	
Southern	204	4.0%	27	1.5%	24	3.9%	119	3.2%	228	4.0%	147	2.7%	
Yau Tsim Mong	209	4.1%	148	8.2%	24	3.9%	132	3.6%	233	4.1%	281	5.1%	
Sham Shui Po	247	4.8%	49	2.7%	28	4.6%	233	6.3%	275	4.8%	282	5.1%	
Kowloon City	293	5.7%	79	4.4%	34	5.5%	181	4.9%	327	5.7%	260	4.7%	
Wong Tai Sin	256	5.0%	125	6.9%	34	5.5%	245	6.6%	290	5.1%	370	6.7%	
Kwun Tong	359	7.0%	219	12.1%	32	5.2%	143	3.9%	391	6.8%	361	6.6%	
Tsuen Wan	245	4.8%	105	5.8%	31	5.1%	172	4.6%	276	4.8%	277	5.0%	
Tuen Mun	292	5.7%	130	7.2%	33	5.4%	229	6.2%	325	5.7%	360	6.5%	
Yuen Long	343	6.7%	81	4.5%	49	8.0%	458	12.4%	392	6.9%	539	9.8%	
North	162	3.2%	19	1.0%	16	2.6%	119	3.2%	178	3.1%	138	2.5%	
Tai Po	206	4.0%	110	6.1%	19	3.1%	99	2.7%	225	3.9%	209	3.8%	
Sai Kung	410	8.0%	129	7.2%	45	7.3%	305	8.3%	455	8.0%	434	7.9%	
Sha Tin	612	12.0%	234	13.0%	68	11.1%	282	7.6%	680	11.9%	516	9.4%	
Kwai Tsing	283	5.5%	188	10.5%	40	6.5%	189	5.1%	323	5.6%	378	6.9%	
Islands	109	2.1%	20	1.1%	13	2.1%	25	0.7%	122	2.1%	45	0.8%	
Total	5,109	100.0%	1,800	100.0%	613	100.0%	3,700	100.0%	5,722	100.0%	5,500	100.0%	
Missing case(s)	52		22		10		41		62		62		

Political inclination:	Pro-	democracy	camp sup	porters	Non-pr	o-democrac	cy camp si	upporters #	† Total				
	Raw	sample	Weight	ed sample	Raw	sample	Weight	ed sample	Raw	sample	Weight	ed sample	
	Freq	%	Freq	%	Freq	%	Freq	%	Freq	%	Freq	%	
Pro-democracy camp	3,011	58.3%	1,084	59.5%	0	0.0%	0	0.0%	3,011	52.1%	1,084	19.5%	
Pro-establishment camp	0	0.0%	0	0.0%	44	7.1%	618	16.5%	44	0.8%	618	11.1%	
Localist	2,150	41.7%	738	40.5%	0	0.0%	0	0.0%	2,150	37.2%	738	13.3%	
Centrist	0	0.0%	0	0.0%	222	35.6%	1,311	35.1%	222	3.8%	1,311	23.6%	
Others	0	0.0%	0	0.0%	0	0.0%	0	0.0%	0	0.0%	0	0.0%	
No political inclination /													
politically neutral / don't	0	0.0%	0	0.0%	357	57.3%	1,811	48.4%	357	6.2%	1,811	32.6%	
belong to any camp													
Don't know / hard to say	0	0.0%	0	0.0%	0	0.0%	0	0.0%	0	0.0%	0	0.0%	
Total	5,161	100.0%	1,822	100.0%	623	100.0%	3,740	100.0%	5,784	100.0%	5,562	100.0%	
Missing case(s)	0		0		0		0		0		0		

Voted political camp: *	Pro-	democracy	camp sup	porters	Non-pi	ro-democrac	cy camp si	upporters #	Total				
	Raw sample		Weighted sample		Raw	⁷ sample	Weight	ed sample	Raw sample		Weight	ed sample	
	Freq	%	Freq	%	Freq	%	Freq	%	Freq	%	Freq	%	
Democratic	4,926	95.8%	1,009	55.5%	373	60.0%	346	9.3%	5,299	91.9%	1,355	24.4%	
Non-democratic	11	0.2%	104	5.7%	110	17.7%	1,721	46.2%	121	2.1%	1,825	32.9%	
Did not vote / blank vote / void vote / don't know / hard to say / refuse to answer	133	2.6%	399	21.9%	110	17.7%	1,379	37.0%	243	4.2%	1,778	32.1%	
Not a registered voter	74	1.4%	307	16.9%	29	4.7%	278	7.5%	103	1.8%	584	10.5%	
Total	5,144	100.0%	1,818	100.0%	622	100.0%	3,724	100.0%	5,766	100.0%	5,543	100.0%	

^{*(}Only for respondents aged 18 or above or refuse to answer age)

[#] Including pro-establishment camp supporters, centrist supporters, no political inclination / politically neutral / do not belong to any camp

Appendix 2: Contact Information

Total valid samples	6,071
Survey period	4-7/10/2021
Success rate	6.7%
Questionnaires sent out	90,496
Questionnaires received	6,299
Ineligible samples	23
Invalid samples	1
Incomplete samples	204
Standard error	0.6%
Sampling error	3.8%

Appendix 3: Quantitative analyses

Q1 Survey results; Survey period: 4-7/10/2021

Q1 How much do you support or oppose the pro-democracy camp's running in the Legislative Council election in		Pro-democracy camp supporters		Non-pro-democrac	Non-pro-democracy camp supporters #		Total	
		Percentages		Perce	Percentages		entages	
December?		(Base=1,822)		(Base	(Base=3,740)		=5,562)	
Strongly support	Support	14.6%	}25.2%	24.5%	}43.1%	21.3%	}37.2%	
Somewhat support	Support	10.6%	j 23.270	18.5%	J+3.170	15.9%	337.270	
Half-half	Half-half		12.7%		20.6%		3.0%	
Somewhat oppose	Somewhat oppose		3.5% }53.4%	11.9%	}29.9%	12.4%	}37.6%	
Strongly oppose	Oppose	40.0%	}33.4%	18.0%	}29.9%	25.2%	}37.0%	
Don't know / hard to say		8.7%		6	6.4%		7.1%	
Total		100.0%		100.0%		100.0%		
Mean values		2.4		3.2		2.9		
Standard error of mean		< 0.1		< 0.1		<0.1		
Median		2.0		3.0		3.0		
Refuse to answer		<1		0		<1		
Net value (Support- Oppose)		-28	3.2%	+13.1%		-0.4%		

[#] Including pro-establishment camp supporters, centrist supporters, no political inclination / politically neutral / do not belong to any camp

Q2 Survey results; Survey period: 4-7/10/2021

Q2 If the pro-democracy camp tries to run in the election, how many of them do you think can pass the candidate		Pro-democracy camp supporters		Non-pro-democracy camp supporters #		Total		
		Percentages		Percentages		Percentages		
engionity review to full in the elect	eligibility review to run in the election?		(Base=1,822)		(Base=3,740)		(Base=5,562)	
All of them can pass through	Can pass through	0.0%	}3.4%	0.3%	}13.7%	0.2%	}10.3%	
Most of them can pass through	Can pass un ough	3.4%	}3.470	13.4%	} 13.770	10.1%	}10.5%	
About half can pass through, hal	f cannot	3.7%		21.7%		15.8%		
Most of them cannot pass	<u>-</u>			43.2%		45.1%		
through All of them cannot pass	}Cannot pass through	30.2%			}53.8%		}62.1%	
through	unougn			10.6%		17.0%		
Don't know / hard to say	8		13.6%		10.8%		.7%	
Total		100.0%		100.0%		100.0%		
Mean values		1.8		2.4		2.2		
Standard error of mean		<0.1		<0.1		<0.1		
Median		2.0		2.0		2.0		
Refuse to answer		<1		0		<1		
Net value (Can pass through- Ca	Net value (Can pass through- Cannot pass through)		-75.8%		-40.1%		-51.8%	

[#] Including pro-establishment camp supporters, centrist supporters, no political inclination / politically neutral / do not belong to any camp

Appendix 4: Survey questionnaire (4-7/10/2021)

We Hongkongers & Community Health Survey

Hong Kong Public Opinion Research Institute is politically neutral. We welcome different opinions. All personal data will be kept strictly confidential. You can fill in the questionnaire again to express your latest views. When we need to work on the data, your last submission will be used. For enquiries, please email us at panel@pori.hk.

Las	t updated: xxxx-xx
Ten	tative next update: xxxx-xx-xx
*Re	equired
Elig	gibility Confirmation
Are	you a Hong Kong resident aged 12 or above? *
\bigcirc	Yes
\bigcirc	No
(Ne	w member) Please first register as a HKPOP Panel member at
http	os://www.pori.hk/panel.html?lang=en *
\bigcirc	Already registered as a member earlier (Please go to the survey platform by clicking on the designated hyperlink sent to you by email)
\bigcirc	Have just registered as a member
\bigcirc	Not yet registered as a member, and will register after completing the survey (Please note: Your
	response will be removed if you have not yet successfully registered as a member at the time of data analysis)
(Ne	w member Email used / will be used in registration: *
We	Hongkongers Series
	w much do you support or oppose the pro-democracy camp's running in the Legislative Council ction in December?
0	Strongly support
\bigcirc	Somewhat support

\bigcirc	Half-half				
\bigcirc	Somewhat oppose				
\bigcirc	Strongly oppose				
\bigcirc	Don't know / hard to say				
If	the nro-democracy camp tries to	run in 1	the election, how	manv	of them do you think can pass the
	ndidate eligibility review to run in			muny	or them do you think can pass the
\bigcirc	All of them can pass through				
\bigcirc	Most of them can pass through				
\bigcirc	About half can pass through, hal	f canno	t		
\bigcirc	Most of them cannot pass through				
\bigcirc	All of them cannot pass through	-			
\circ	Don't know / hard to say				
Co	ommunity Health				
	ow likely do you think it is that yo	ou will c	contract novel co	ronavi	rus pneumonia over the next one
	onth?				
(Ple	ease select the closest answer)				
\bigcirc	0% chance (Certainly not)	\circ	20% chance	\bigcirc	70% chance
\bigcirc	0.001% chance (1 in 100,000)	\circ	25% chance	\bigcirc	80% chance
\bigcirc	0.01% chance (1 in 10,000)	\circ	30% chance	\circ	90% chance
\bigcirc	0.1% chance (1 in 1,000)	\bigcirc	35% chance	\bigcirc	100% chance (Certainly will)
\bigcirc	1% chance (1 in 100)	\bigcirc	40% chance	\circ	% chance
\bigcirc	5% chance (1 in 20)	\bigcirc	45% chance	\bigcirc	Don't know / hard to say
\bigcirc	10% chance (1 in 10)	\bigcirc	50% chance		
\bigcirc	15% chance	\bigcirc	60% chance		
Ho	ow satisfied or dissatisfied are you	ı with t	he government's	s perfor	mance in handling novel
	ronavirus pneumonia?		9	r	
\bigcirc	Very much satisfied				
\bigcirc	Somewhat satisfied				
\bigcirc	Half-half				
\bigcirc	Somewhat dissatisfied				
\bigcirc	Very much dissatisfied				
0	Don't know / hard to say				
	vo swj				

Other Opinions

Plea	Please rate on a scale of 0 to 100 your extent of support to the Chief Executive Carrie Lam, with 0								
indicating absolutely not supportive, 100 indicating absolutely supportive and 50 indicating half-									
half	half. How would you rate the Chief Executive Carrie Lam?								
\bigcirc									
\bigcirc	On't know / hard to say								
Gen	erally speaking, h	now satisfied	or dissatisfied	are you with	the current.	in Hong	Kong?		
(Ran	domise the three condi-	tions)							
		Very much	Somewhat	11-16 1-16	Somewhat	Very much	Don't know		
		satisfied	satisfied	Half-half	dissatisfied	dissatisfied	hard to say		
F	Political condition								
Ec	onomic condition								
Liv	elihood condition								
		•	•	•	•	•	•		
Oth	er Opinions								
	o paragraphic								
ъ			4.6	0					
	ou have any surv								
(If yo	ou do not have any sugg	gestion, please le	ave this space bla	nk.)					
Do y	ou have any mes	sage you wan	t us to forwar	d to your Dis	trict Councill	or or other lo	cally known		
pers	ons you name her	re? (Please pr	ovide their id	entities and y	our contacts)				
(The	request you make here	is not part of our	study. We simply	want to assist pe	eople who want to	send a message	to current or		
form	er District Councillor, 1	new or senior cor	nmunity leaders, j	persons in charge	of community or	ganisations, and s	so on. If you do		
not h	ave any suggestion, ple	ease leave this sp	ace blank.)						
		•							
Por	sonal Information	l							
I er	onai intormation								
(D	•			1. 6	у те з		• • •		
	gistered member)		•		•	• •			
	vant information	•		_	-	•	kip these		
que	stions. We will use	e the past dat	a you provide	d in this surv	ey series for a	nalysis.			
\bigcirc	I have already pro	ovided my per	sonal informat	tion, and has n	othing to add	or update (skij	questions		
	on personal infor	mation)							
\bigcirc	Provide / update	personal infor	mation now						
Gen	der								
\bigcirc	Male								

\circ	Female		
\bigcirc	Other		
Ag	ze		
	years old	\circ	40 - 44
0	12 - 14	0	45 - 49
\bigcirc	15 - 17	\circ	50 - 54
\bigcirc	18 - 19	\bigcirc	55 - 59
\bigcirc	20 - 24	\bigcirc	60 - 64
\bigcirc	25 - 29	\bigcirc	65 - 69
\bigcirc	30 - 34	\bigcirc	70 or above
\bigcirc	35 - 39		
Ed	lucational attainment		
		her you have completed	the course, including what you are attending)
0	Primary or below		, , , , , , , , , , , , , , , , , , ,
0	Lower secondary (Secondary 1 to	03)	
0	Upper secondary (Secondary 4 to		
\circ	Tertiary: non-degree course (incl		rtificate / sub-degree course)
\circ	Tertiary: bachelor degree course		
\bigcirc	Tertiary: postgraduate school or a	above	
O	ecupation		
		civil servant are not va	alid answers, please answer according to the job nature or
	ntent)		
0	Administrator and professional		
\circ	Clerical and service worker		
\circ	Production worker		
\circ	Student		
\bigcirc	Home-maker / housewife		
\bigcirc	Retired person		
\bigcirc	Unemployed / between jobs / oth	er non-employed	
\circ	Other:		
W	hich of the following best describe	s vour nolitical in	clination?
	andomise the four camps)	s your ponercur in	
\bigcirc	Localist		
\bigcirc	Pro-democracy camp		
\bigcirc	Centrist		
0	Pro-establishment camp		

\bigcirc	Other:							
\bigcirc	No political inclination / politically neutral / do not belong to any camp							
\bigcirc	Don't know / hard to say							
Ar	ea of residence							
\bigcirc	Central & Western District	\bigcirc	Kowloon City	\bigcirc	North District			
\bigcirc	Wan Chai	\bigcirc	Wong Tai Sin	\bigcirc	Tai Po			
\bigcirc	Eastern District	\bigcirc	Kwun Tong	\bigcirc	Sai Kung			
\bigcirc	Southern District	\bigcirc	Tsuen Wan	\bigcirc	Sha Tin			
\bigcirc	Yau Tsim Mong	\bigcirc	Tuen Mun	\bigcirc	Kwai Tsing			
\bigcirc	Sham Shui Po	\bigcirc	Yuen Long	\bigcirc	Islands			
Wl	nich candidate did you vote f	or in	the 2019 District Council Ele	ction	?			
\bigcirc	Candidate of pro-democracy	y cam	p, including localist					
\bigcirc	Candidate of non-pro-democracy camp, including pro-establishment camp and centrist							
\bigcirc	Don't know / hard to say							
\bigcirc	Blank / void vote							
\bigcirc	Did not vote (was a registered voter of the election)							
\bigcirc	Did not vote (was not a regi	stered	l voter of the election)					

End of Questionnaire

Thank you for completing the survey. For enquiries, please email us at panel@pori.hk.