HONG KONG PUBLIC OPINION PROGRAM

HONG KONG PUBLIC OPINION RESEARCH INSTITUTE

香港民意研究所 之 香港民意研究計劃

"We Hongkongers" Panel Survey
Latest Results
February 11, 2022

HONG KONG PUBLIC OPINION PROGRAM

HONG KONG PUBLIC OPINION RESEARCH INSTITUTE

香港民意研究所 之 香港民意研究計劃

限聚指數 Group Gathering Prohibition Index 11/2/2022

樣本資料 - 限聚指數基準調查

Contact Information - Group Gathering Prohibition Index Benchmark Survey

	- 7/
1	- 11
1	- 11
	//
	//

	香港民研意見群組成員 HKPOP Panel
調查日期 Survey date	17/1 15:00 – 24/1 15:00
調查方法 Survey method	以電郵接觸群組成員,並於網上完成調查 Online survey
訪問對象 Target population	十二歲或以上的香港市民 Hong Kong residents aged 12+
總成功樣本 Total sample size	5,043
回應比率 Response rate	5.7%
抽樣誤差 Sampling error	95%置信水平,百分比誤差+/-1% Sampling error of percentages at +/-1% at 95% confidence level
加權方法 Weighting method	按照1) 政府統計處提供的全港人口年齡及性別分佈、教育程度(最高就讀程度)及經濟活動身分統計數字;2) 常規調查中的政治狀況評價及政治取向分佈,以「反覆多重加權法」作出調整。 Rim-weighted according to 1) gender-age distribution, educational attainment (highest level attended) distribution and economic activity status distribution of Hong Kong population from Census and Statistics Department; 2) appraisal of political condition and political inclination distribution from regular tracking surveys.

限聚指數

Group Gathering Prohibition Index

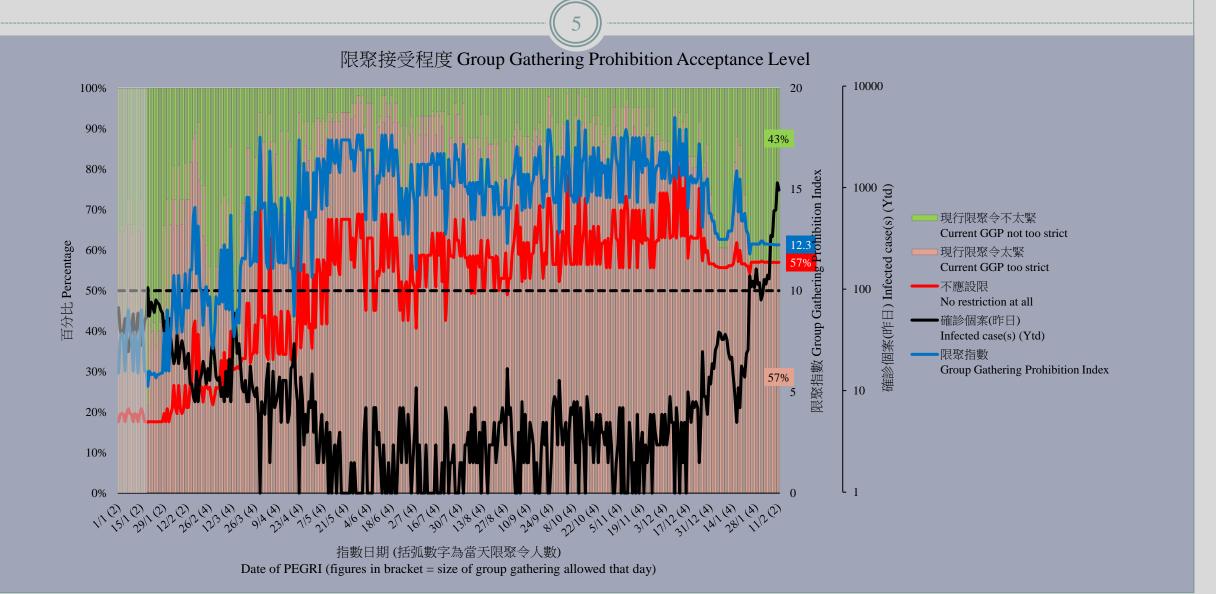
4

- 最新調查日期 Latest survey date: 17-24/1/2022 (N=5,043)
- 上次調查日期 Last survey date: 17-27/12/2021 (N=5,063)
- 上上次調查日期 Second last survey date: 23-29/11/2021 (N=5,888)

意見題目 **Opinion Questions** 你認為香港應否無條件全面撤銷「限聚令」? Do you think the regulation prohibiting gatherings of more than a specific number of people in public places should be completely lifted unconditionally in Hong Kong? 應該無條件撤銷「限聚令」 Yes, the ban should be lifted unconditionally 不應該,應視乎疫情而定 No, it should depend on the epidemic situation 不知道/很難說 Don't know / hard to say [追問沒有選擇應該"無條件撤銷「限聚令」"者] [For respondents NOT answering "Yes, the ban should be lifted unconditionally"] 你認為每天新增確診個案數應是多少,才適合將「限聚令」訂於2人? How many newly confirmed cases each day should there be before it would be appropriate 你認為每天新增確診個案數應是多少,才適合將「限聚令」訂於4人? to prohibit gatherings of more than 2 people? 你認為每天新增確診個案數應是多少,才適合將「限聚令」訂於8人? How many newly confirmed cases each day should there be before it would be appropriate 你認為每天新增確診個案數應是多少,才適合將「限聚令」訂於16人? to prohibit gatherings of more than 4 people? 你認為感染個案清零多少天後, 限聚令應該全面撤銷? How many newly confirmed cases each day should there be before it would be appropriate to prohibit gatherings of more than 8 people? How many newly confirmed cases each day should there be before it would be appropriate 請於以下欄位列舉你認為合適的[個案數及限聚人數]組合..... to prohibit gatherings of more than 16 people? After how many days of zero infection do you think the group gathering ban should be lifted altogether? Please list combinations of [number of cases & number of people allowed in gatherings] that you think is appropriate in the field below:

調查結果 - 限聚接受程度

Survey Result – Group Gathering Prohibition Acceptance Level



限聚指數 - 分析評論

Group Gathering Prohibition Index – Commentary

復興經濟民生大聯盟成員任偉豪指出:「論到動態清零,抗疫去到現實執行層面時,盲目追隨一個不可能完成的目標,後果就是徒勞無功,就像現在醫院不夠位把全港的確診市民全都收留,也像竹篙灣不夠位困住所有密切接觸者。現在香港就像一隻快要沉沒的大船,因來自船公司的命令,船長正要求船員和乘客用手掌把湧入的海水『清零』,最後只會令大家都筋疲力盡跟隨破船沉入海底。早知如此,倒不如留下力氣跳入海中游泳。不要忘記,我們本已懂得游泳了好幾千年了。」

Yam Wai Ho, member of Alliance of Revitalizing Economy and Livelihood observed, "When the anti-epidemic comes to the actual implementation level, blindly following an impossible goal will result in futile results, just as there are not enough hospitals in Hong Kong to take in all the confirmed citizens in Hong Kong, and it is also like Penny Bay where there is not enough to place all close contacts. Now Hong Kong is like a big ship that is about to sink. Due to the order from the shipping company, the captain is asking the crew and passengers to 'zero' the water with their palms. In the end, everyone will be exhausted and follow the broken ship sink into the sea. It would be better to keep the strength to jump into the sea and swim. Don't forget, we've known how to swim for thousands of years."

HONG KONG PUBLIC OPINION PROGRAM

HONG KONG PUBLIC OPINION RESEARCH INSTITUTE

香港民意研究所 之 香港民意研究計劃

"We Hongkongers" Panel Survey
Latest Results
February 11, 2022

Contact Information - Community Health Module

(8	
	O	ال

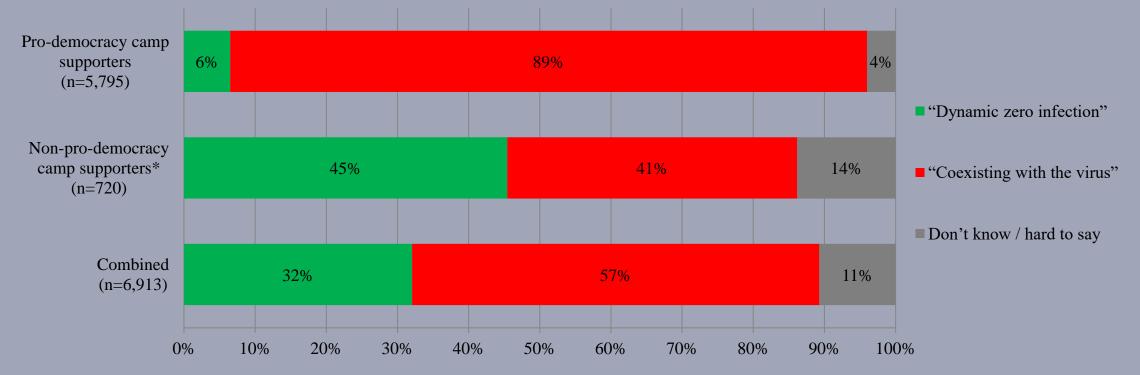
	HKPOP Panel
Date of survey	February 7, 3pm – February 10, 3pm
Survey method	Online survey
Target population	Hong Kong residents aged 12+
Total sample size	7,000
Response rate	7.9%
Sampling error	Sampling error of percentages at +/-1% at 95% confidence level
Weighting method	Rim-weighted according to 1) gender-age distribution, educational attainment (highest level attended) distribution and economic activity status distribution of Hong Kong population from Census and Statistics Department; 2) appraisal of political condition and political inclination distribution from regular tracking surveys.

- Latest survey period: 7-10/2/2022
- Question: Q1 Which of the following anti-epidemic strategies do you think is more suitable for Hong Kong?

	Pro-democracy camp supporters (n=5,795)	Non-pro-democracy camp supporters* (n=720)	Combined (n=6,913)
"Dynamic zero infection"	6%	45%	32%
"Coexisting with the virus"	89%	41%	57%
Don't know / hard to say	4%	14%	11%

^{*} Include: pro-establishment camp supporters, centrist supporters, no political inclination / politically neutral / do not belong to any camp

- <u>Latest</u> survey period: 7-10/2/2022
- Question: Q1 Which of the following anti-epidemic strategies do you think is more suitable for Hong Kong?

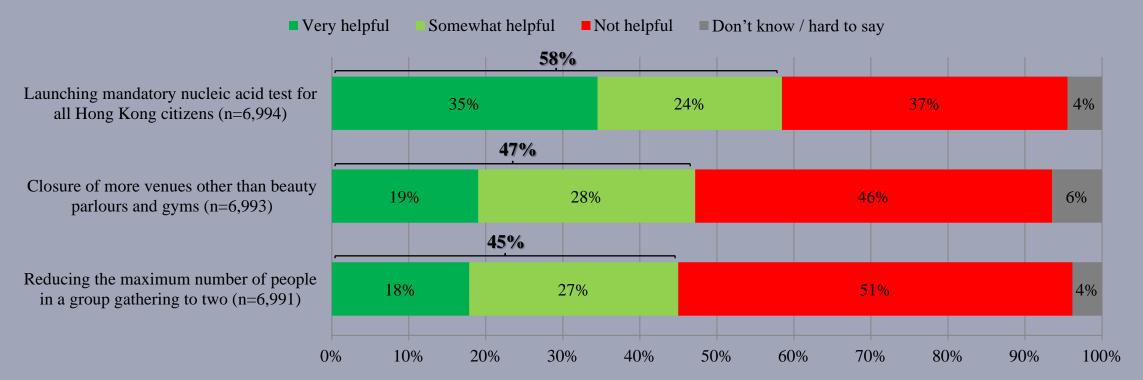


^{*} Include: pro-establishment camp supporters, centrist supporters, no political inclination / politically neutral / do not belong to any camp

- <u>Latest</u> survey period: 7-10/2/2022
- Question: Q2 How helpful do you think the following policies are in terms of controlling the epidemic?

	Launching mandatory nucleic acid test for all Hong Kong citizens (n=6,994)		Closure of more venues other than beauty parlours and gyms (n=6,993)		Reducing the maximum number of people in a group gathering to two (n=6,991)	
Very helpful	35%	58%	19%	47%	18%	45%
Somewhat helpful	24%	58%	28%	4/%	27%	43%
Not helpful	37%		46%		51%	
Don't know / hard to say	4%		6%		4%	

- Latest survey period: 7-10/2/2022
- Question: Q2 How helpful do you think the following policies are in terms of controlling the epidemic?

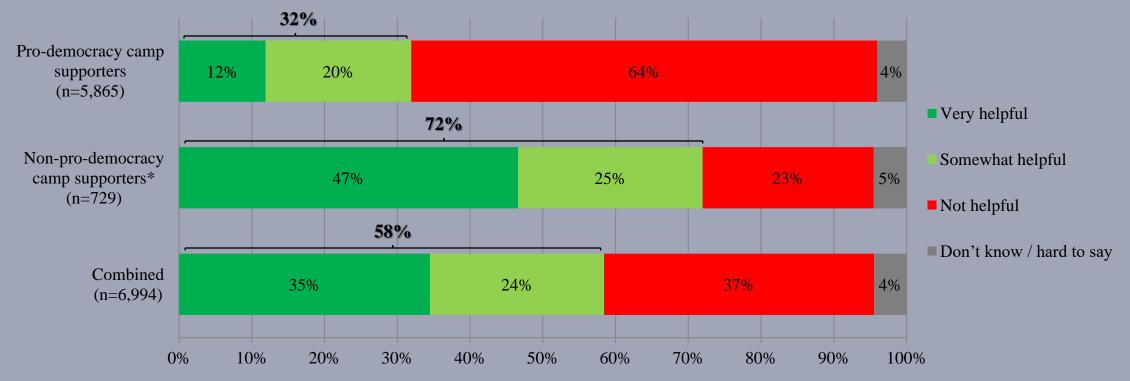


- <u>Latest</u> survey period: 7-10/2/2022
- Question: Q2a How helpful do you think <u>launching mandatory nucleic acid test for</u> all Hong Kong citizens is in terms of controlling the epidemic?

	Pro-democracy camp supporters (n=5,865)	Non-pro-democracy camp supporters* (n=729)	Combined (n=6,994)	
Very helpful	12%	47%	35%	
Somewhat helpful	20%	25%	24%	
Not helpful	64%	23%	37%	
Don't know / hard to say	4%	5%	4%	

^{*} Include: pro-establishment camp supporters, centrist supporters, no political inclination / politically neutral / do not belong to any camp

- <u>Latest</u> survey period: 7-10/2/2022
- Question: Q2a How helpful do you think <u>launching mandatory nucleic acid test for</u> <u>all Hong Kong citizens</u> is in terms of controlling the epidemic?



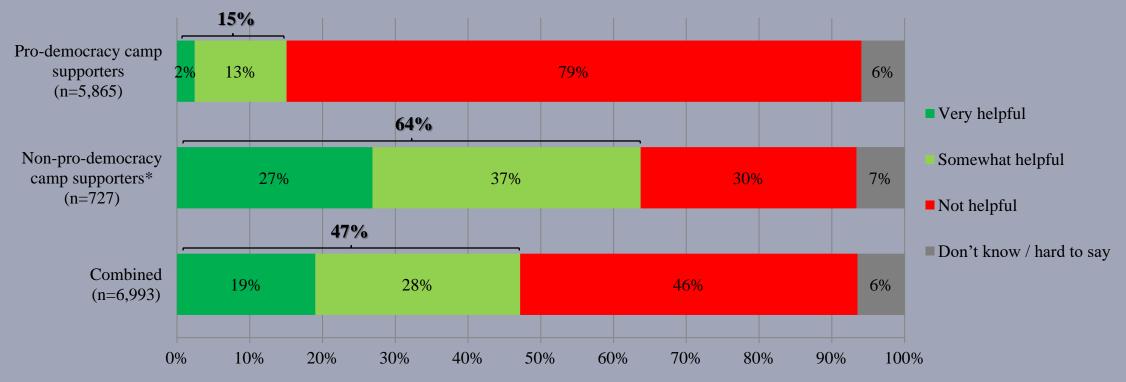
^{*} Include: pro-establishment camp supporters, centrist supporters, no political inclination / politically neutral / do not belong to any camp

- <u>Latest</u> survey period: 7-10/2/2022
- Question: Q2b How helpful do you think the closure of more venues other than beauty parlours and gyms is in terms of controlling the epidemic?

	Pro-democracy camp supporters (n=5,865)	Non-pro-democracy camp supporters* (n=727)	Combined (n=6,993)	
Very helpful	2%	27%	19%	
Somewhat helpful	13%	37%	28%	
Not helpful	79%	30%	46%	
Don't know / hard to say	6%	7%	6%	

^{*} Include: pro-establishment camp supporters, centrist supporters, no political inclination / politically neutral / do not belong to any camp

- <u>Latest</u> survey period: 7-10/2/2022
- Question: Q2b How helpful do you think the closure of more venues other than beauty parlours and gyms is in terms of controlling the epidemic?



^{*} Include: pro-establishment camp supporters, centrist supporters, no political inclination / politically neutral / do not belong to any camp

- <u>Latest</u> survey period: 7-10/2/2022
- Question: Q2c How helpful do you think <u>reducing the maximum number of people</u> in a group gathering to two is in terms of controlling the epidemic?

	Pro-democracy camp supporters (n=5,863)	Non-pro-democracy camp supporters* (n=727)	Combined (n=6,991)	
Very helpful	2%	27% 59%	18%	
Somewhat helpful	15%	33%	27%	
Not helpful	82%	36%	51%	
Don't know / hard to say	1%	5%	4%	

^{*} Include: pro-establishment camp supporters, centrist supporters, no political inclination / politically neutral / do not belong to any camp

- <u>Latest</u> survey period: 7-10/2/2022
- Question: Q2c How helpful do you think reducing the maximum number of people in a group gathering to two is in terms of controlling the epidemic?



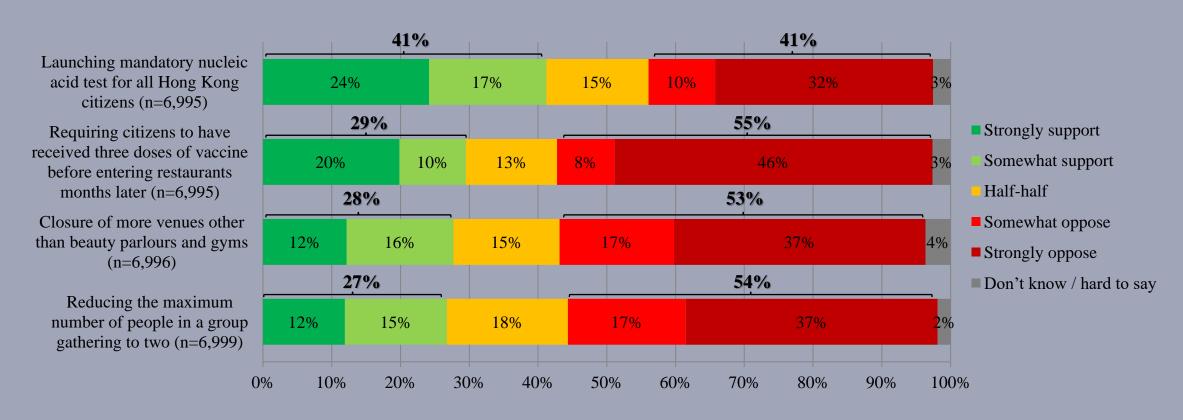
^{*} Include: pro-establishment camp supporters, centrist supporters, no political inclination / politically neutral / do not belong to any camp

- Latest survey period: 7-10/2/2022
- Question: Q3 How much do you support or oppose the following policies?

	Launching mandatory nucleic acid test for all Hong Kong citizens (n=6,995)		Requiring citizens to have received three doses of vaccine before entering restaurants months later (n=6,995)		Closure of more venues other than beauty parlours and gyms (n=6,996)		Reducing the maximum number of people in a group gathering to two (n=6,999)	
Strongly support	24%	410/	20%	200/	12%	200/	12%	270/
Somewhat support	17%	41%	10%	10%	16%	28%	15%	27%
Half-half	15%		13%		15%		18%	
Somewhat oppose	10%	41%	8%	55%	17%	53%	17%	54%
Strongly oppose	32%	41%	46%	55%	37%	53%	37%	54%
Don't know / hard to say	3%	% 3%			4%	2	%	
Mean [†]	2.9			2.5		2.5	2.5	

[†] The mean value is calculated by quantifying all individual responses into 1, 2, 3, 4, 5 marks according to their degree of support level, where 1 is the lowest and 5 the highest, and then calculate the sample mean.

- <u>Latest</u> survey period: 7-10/2/2022
- Question: Q3 How much do you support or oppose the following policies?



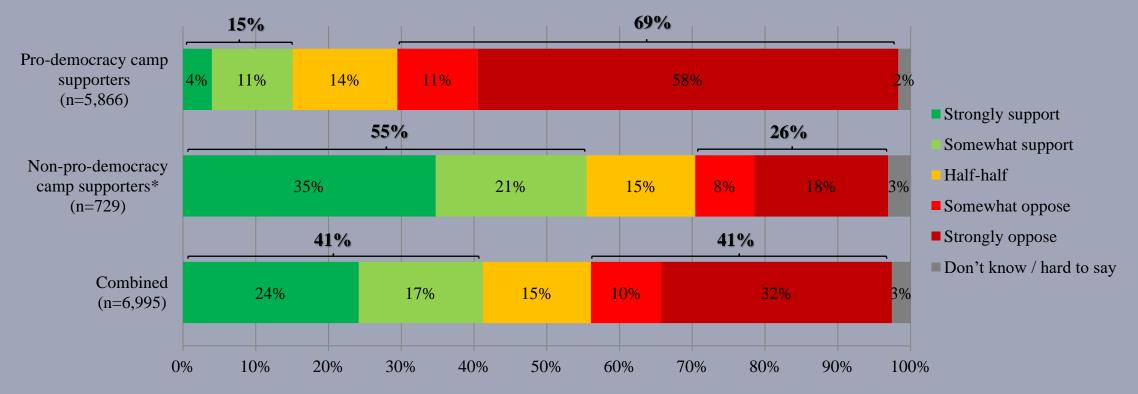
- Latest survey period: 7-10/2/2022
- Question: Q3a How much do you support or oppose <u>launching mandatory nucleic acid test</u> for all Hong Kong citizens?

	Pro-democracy camp supporters (n=5,866)		Non-pro-democracy camp supporters* (n=729)		Combined (n=6,995)	
Strongly support	4%	15%	35%	55%	24%	41%
Somewhat support	11%] 13%	21%	35%	17%	41%
Half-half	14%		15%		15%	
Somewhat oppose	11%	69%	8%	26%	10%	41%
Strongly oppose	58%	09%	18%	20%	32%	41%
Don't know / hard to say	2%		3%		3%	
Mean [†]	1.9	9		3.5	2.9	

^{*} Include: pro-establishment camp supporters, centrist supporters, no political inclination / politically neutral / do not belong to any camp

[†] The mean value is calculated by quantifying all individual responses into 1, 2, 3, 4, 5 marks according to their degree of support level, where 1 is the lowest and 5 the highest, and then calculate the sample mean.

- Latest survey period: 7-10/2/2022
- Question: Q3a How much do you support or oppose <u>launching mandatory nucleic acid test</u> for all Hong Kong citizens?



^{*} Include: pro-establishment camp supporters, centrist supporters, no political inclination / politically neutral / do not belong to any camp

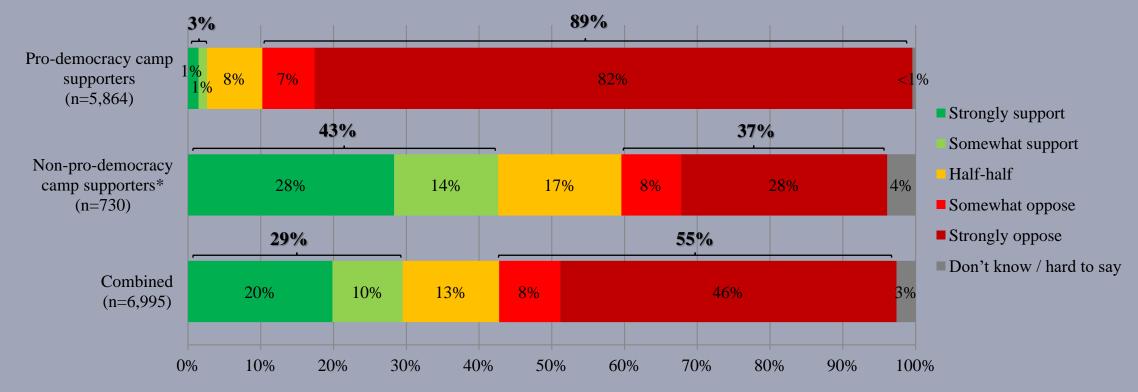
- Latest survey period: 7-10/2/2022
- Question: Q3d How much do you support or oppose <u>requiring citizens to have received</u> three doses of vaccine before entering restaurants months later?

	Pro-democracy camp supporters (n=5,864)		supp	mocracy camp orters* =730)	Combined (n=6,995)	
Strongly support	1%	3%	28%	43%	20%	29%
Somewhat support	1%	3%	14%	3%	10%	<i>29</i> %
Half-half	8%		17%		13%	
Somewhat oppose	7%	89%	8%	270/	8%	550/
Strongly oppose	82%	89%	28%	37%	46%	55%
Don't know / hard to say	<1%		4%		3%	
Mean [†]	1.3	3	3	3.1	2.5	

^{*} Include: pro-establishment camp supporters, centrist supporters, no political inclination / politically neutral / do not belong to any camp

[†] The mean value is calculated by quantifying all individual responses into 1, 2, 3, 4, 5 marks according to their degree of support level, where 1 is the lowest and 5 the highest, and then calculate the sample mean.

- Latest survey period: 7-10/2/2022
- Question: Q3d How much do you support or oppose <u>requiring citizens to have received</u> three doses of vaccine before entering restaurants months later?



^{*} Include: pro-establishment camp supporters, centrist supporters, no political inclination / politically neutral / do not belong to any camp

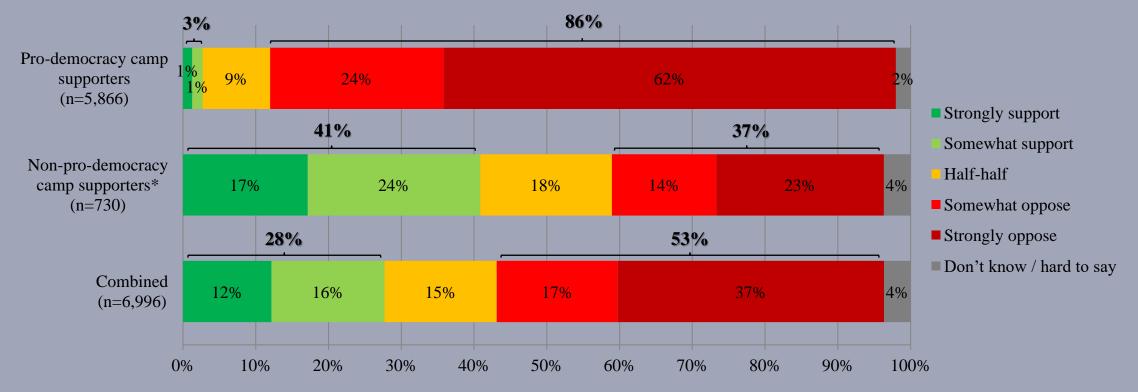
- Latest survey period: 7-10/2/2022
- Question: Q3b How much do you support or oppose the closure of more venues other than beauty parlours and gyms?

	Pro-democracy camp supporters (n=5,866)		Non-pro-democracy camp supporters* (n=730)		Combined (n=6,996)	
Strongly support	1%	3%	17%	41%	12%	28%
Somewhat support	1%	3%	24%	41%	16%	
Half-half	9%		18%		15%	
Somewhat oppose	24%	86%	14%	37%	17%	53%
Strongly oppose	62%	00%	23%] 3/%	37%	33 ⁷ 0
Don't know / hard to say	2%		4%		4%	
Mean [†]	1.5		3.0		2.5	

^{*} Include: pro-establishment camp supporters, centrist supporters, no political inclination / politically neutral / do not belong to any camp

 $[\]dagger$ The mean value is calculated by quantifying all individual responses into 1, 2, 3, 4, 5 marks according to their degree of support level, where 1 is the lowest and 5 the highest, and then calculate the sample mean.

- Latest survey period: 7-10/2/2022
- Question: Q3b How much do you support or oppose the closure of more venues other than beauty parlours and gyms?



^{*} Include: pro-establishment camp supporters, centrist supporters, no political inclination / politically neutral / do not belong to any camp

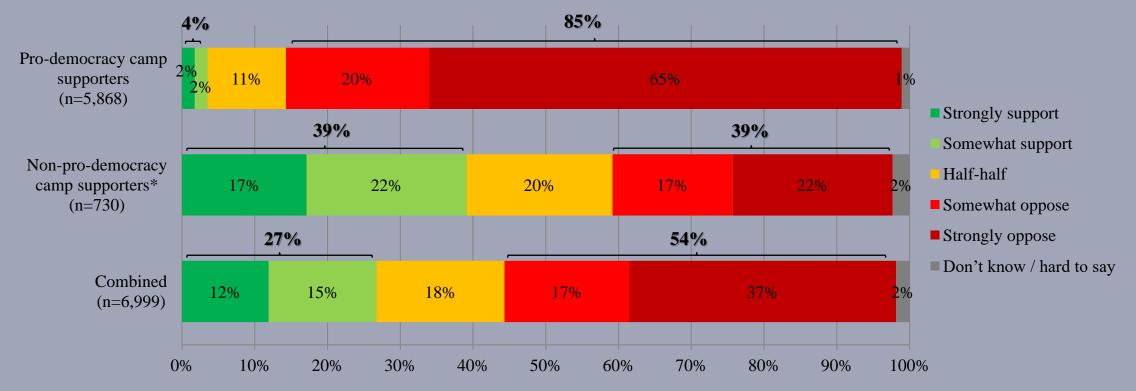
- Latest survey period: 7-10/2/2022
- Question: Q3c How much do you support or oppose reducing the maximum number of people in a group gathering to two?

	Pro-democracy camp supporters (n=5,868)		Non-pro-democracy camp supporters* (n=730)		Combined (n=6,999)	
Strongly support	2%	4%	17%	39%	12%	27%
Somewhat support	2%] 4%	22%	39%	15%] 21%
Half-half	11%		20%		18%	
Somewhat oppose	20%	85%	17%	39%	17%	54%
Strongly oppose	65%	05%	22%	39%	37%	
Don't know / hard to say	1%		2%		2%	
Mean [†]	1.5		3.0		2.5	

^{*} Include: pro-establishment camp supporters, centrist supporters, no political inclination / politically neutral / do not belong to any camp

[†] The mean value is calculated by quantifying all individual responses into 1, 2, 3, 4, 5 marks according to their degree of support level, where 1 is the lowest and 5 the highest, and then calculate the sample mean.

- Latest survey period: 7-10/2/2022
- Question: Q3c How much do you support or oppose reducing the maximum number of people in a group gathering to two?



^{*} Include: pro-establishment camp supporters, centrist supporters, no political inclination / politically neutral / do not belong to any camp